

Rare: Group presents

BCAM: Navigating Latest Trends in the UK Medical Aesthetics Market

28th November Ben Pask







Rare:[monitor]



BCAM: Navigating Latest Trends in the UK Medical Aesthetics Market

Agenda

About our data

Market size

Latest trends for treatments

Number of Aesthetics clinics in the UK

Latest treatment profile across the UK

Opportunities for the Aesthetics industry

Summary

How we collect data





UK Clinics

Over 50 million data points

Rare Monitor continuously monitors the UK aesthetic market to understand treatments offered, brands used, clinic size, and operations.



PATIENTS

UK Patients

Over 4 million data points

Our Medical Aesthetics Tracker continuously monitors and reports on the growth and opportunities in treatment types, patient attitudes, trends and themes.



BCAM: Navigating Latest Trends in the UK Medical Aesthetics Market

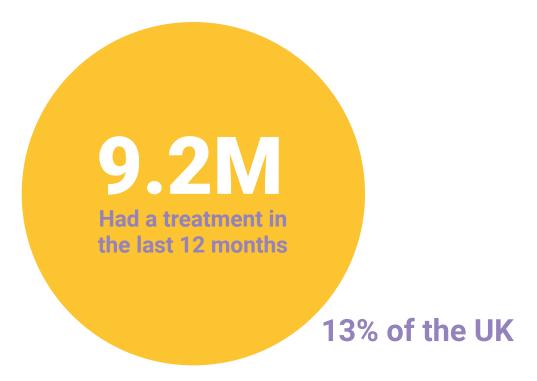
Latest data we have



The UK non-surgical aesthetics industry is valued in excess of £3bn in the next 12 months

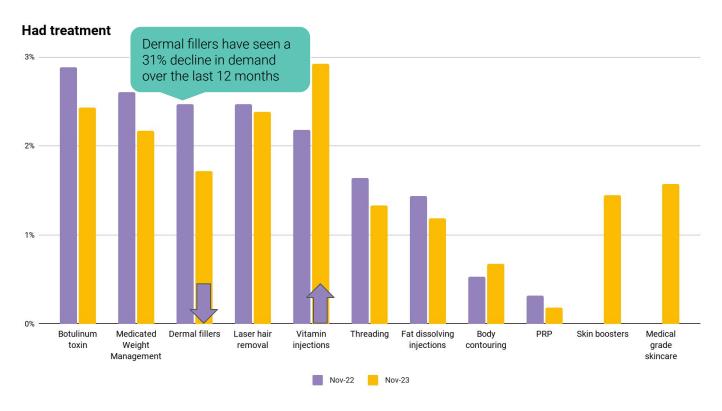
Size Of The Market

General population who have had treatment in the past 12 months or are considering treatments in the next 12 months





Last 12 months







About the data

Number of clinics



We monitor all CQC regulated private healthcare providers.

Number data points



50.4m data points included in our data set, which is growing.

Time period



2023 The data shown is the latest data available from May 2023.



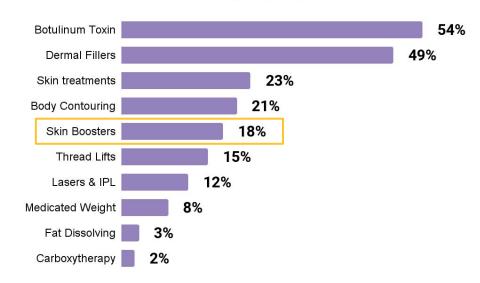
The shape of the regulated UK Aesthetics market

Number of CQC regulated Aesthetics clinics



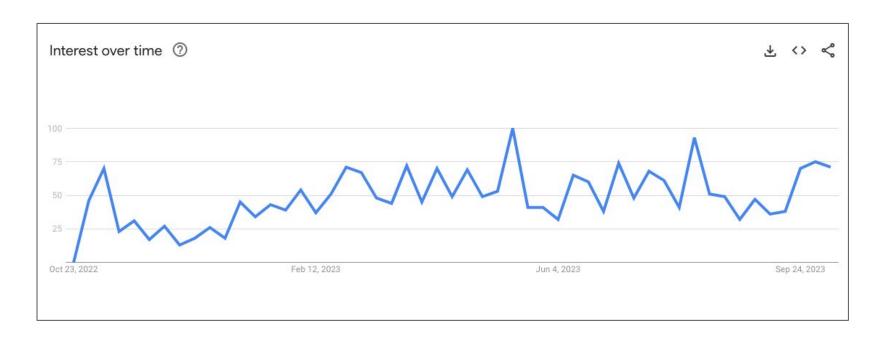
12% (6,117) of the 51,616 CQC clinics offer some form of Aesthetics treatment.

Share of treatments offered by CQC regulated clinics





Skin Boosters






Split between regulated and non-regulated



For every 1 regulated provider...



There are upto 3 unregulated providers*

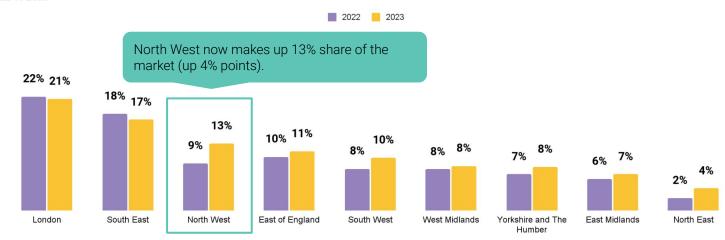


Where are the regulated CQC clinics based?

Of the CQC registered Aesthetics providers...

Regional Share of Clinics

2022 vs 2023





Size of regulated clinics

Of the CQC registered Aesthetics providers...

Number of locations per provider

2022 vs 2023



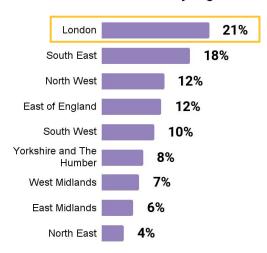




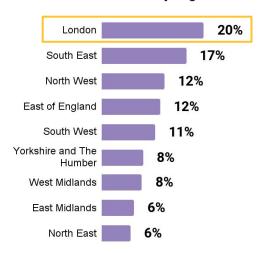
Where are treatments being offered?

Of the registered clinics that offer Aesthetics...

Share of botulinum toxin by region

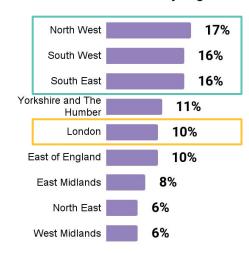


Share of dermal fillers by region



North West, South West and South East make up 49% of the Skin Booster market.

Share of skin boosters by region





Number of treatments offered by regulated clinics







6













7%



50% of the market <7 Treatments 50% of the market >7 Treatments



BCAM: Navigating Latest Trends in the UK Medical Aesthetics Market

What about size and offering...

Clinics offering 7 different treatments or below are mostly focused in 2 key treatments.

Top treatments amongst clinics offering 1-7 treatments

Top treatments amongst clinics offering 8 treatments or more



Botulinum Toxin



Botulinum Toxin



Dermal Fillers



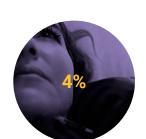
Dermal Fillers



Skin Treatments

49%





Lasers & IPL



Body Contouring



Treatment Repertoire: Cross over analysis

What is the treatment repertoire? 2023

Botulinum toxin and dermal fillers are almost universally adopted amongst business offering laser & IPL treatments.

In clinics where you see	Botulinum Toxin	Dermal Fillers	Skin Treatments	Body Contouring	Skin Boosters	Thread Lifts	Cryo- lipolysis	Lasers & IPL	Medicated Weight Management	Fat Dissolving	Carboxy- therapy
Botulinum Toxin	NA	79%	42%	38%	34%	28%	22%	21%	14%	6%	4%
Lasers & IPL	95%	91%	81%	80%	63%	29%	18%	NA	60%	15%	14%
Medicated Weight Management	911%	89%	88%	86%	85%	8%	3%	86%	NA	6%	7%

Additional treatments offered in medicated weight management clinics are spread in a wide variety.



Rare:[monitor]

Summary



Rare:[monitor]

Summary

Dermal Fillers have seen a decline

Has the market moved to wanted a broader offering?

Skin Boosters are now offered by 1 in 5 clinics in the UK

UK is quick to adopt new treatments and it's worth keeping an eye out for development in new technologies.

Positioning is key

For every 1 regulated provider, there are 3 non regulated providers. Quality and safety are two important messages which resonate with consumers.

Getting the right product mix

There are trends in what other clinics are offering. It's worth paying attention as it indicates what is possible to operate effectively, for those intending to grow their practice.





Thank You

Ben Pask: ben@rare.consulting

Find out more about the data: www.raremonitor.com







Q&A



DisclaimerTerms and Conditions of use apply.

Any use and/or copying of this document is subject to Rare: Group's standard terms and conditions, which are available at: http://www.rare.consulting

If you have any questions regarding usage of this document, please contact a member of our team at hello@rare.consulting.

Published by Rare: Group www.rare.consulting hello@rare.consulting 020 7859 4627







